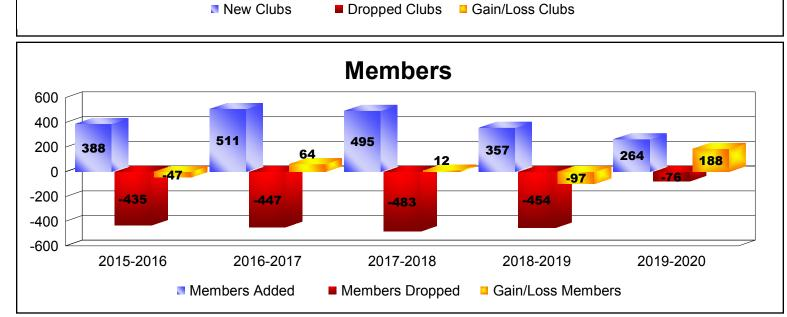
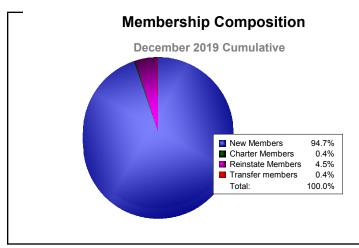
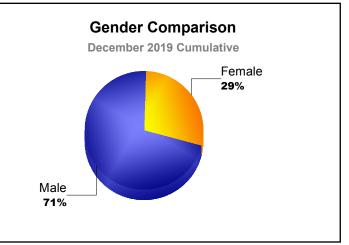
District 300B2

As of December 2019 Cumulative

Year	New Clubs	Dropped Clubs	Gain/ Loss Clubs	New Members	Charter Members	Reinstate Members	Transfer Members	Total Member Added	Total Members Dropped	Gain/ Loss Members
2015-2016	2	-1	1	273	82	26	7	388	-435	-47
2016-2017	2	-1	1	419	70	15	7	511	-447	64
2017-2018	2	0	2	394	65	32	4	495	-483	12
2018-2019	1	0	1	285	41	24	7	357	-454	-97
2019-2020	0	0	0	250	1	12	1	264	-76	188
Average	1	0	1	324	52	22	5	403	-379	24
2 1.6 1.2 0.8 0.4 0 -0.4 -0.4 -0.8	2 -1	1	2	1	2	2	1 _	10	0 0	
-1.2	2015-20	016	2016-	2017	2017-20	018	2018-2019)	2019-2020	







MBR0065